
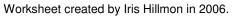
State Study



- 1. Make a scrapbook to include the following information. Use pictures, maps, or drawings to make it attractive.*
- 2. Name the state and the year it joined the union.
- 3. Draw or find a picture of the following:
 - a. State flower
 - b. State bird
 - c. State tree
 - d. State animal
 - e. State flag
- 4. Name the state song and motto.
- 5. Draw a map and show the capital, major cities, rivers, and lakes.
- 6. Name the national parks and three state parks.
- 7. Name at least two natural resources, major products, and industries, etc.
- 8. Name at least three interesting places to visit.
- 9. Name the Seventh-day Adventist conference president.
- 10. Name the city where the conference office is located.
- 11. How many of the following does the SDA denomination have in this state?
 - a. Churches
 - b. Schools
 - c. Hospitals
 - d. Members
 - e. Pathfinders
- 12. Does this state have an SDA college of university? If so, give name and location.
- 13. Give the month and year you collected this information.
- 14. Use pamphlets for parks and places to visit.

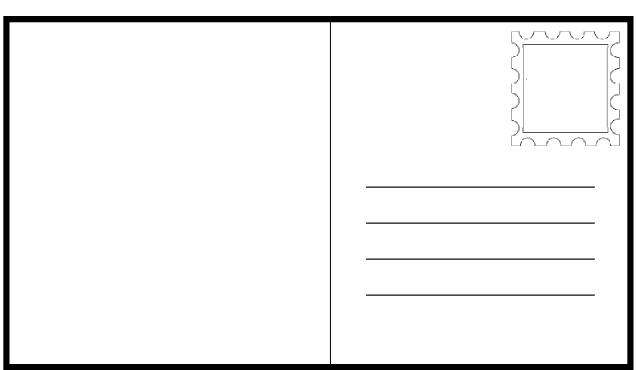
*The patch is design so that you can add one star to the flag for every state you study for the honor.





State Postcard

Directions: Design a postcard for the state you are studying. Draw a picture to show some of the features of the state in the first box (the picture side). In the second box, write a little information about the picture you drew. Write your information in the form of an informal letter. Address your postcard. You can even design a special stamp!



Worksheet created by Iris Hillmon in 2007